

2019 Budget and Work Plan

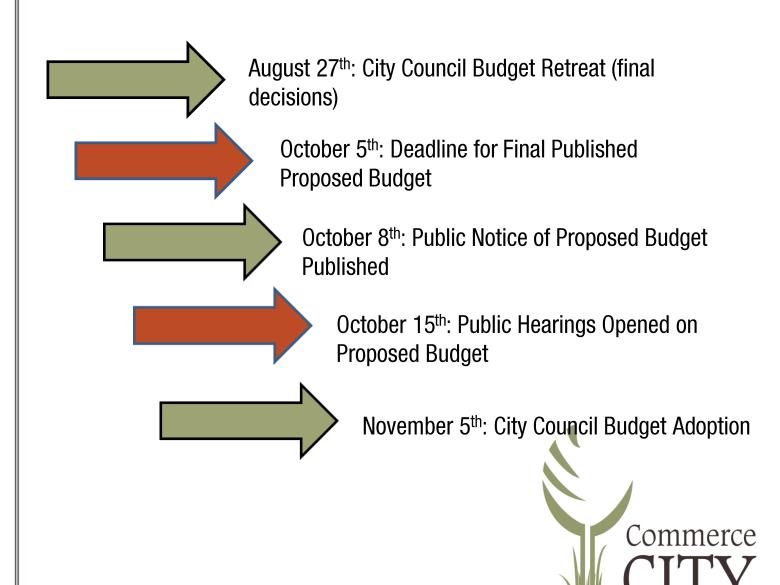
Budget Retreat August 27, 2018
Presentation 18-43

Agenda

- 4:30-Opening Remarks
- 4:45-2019 CIPP Discussion
- 5:30-Dinner
- 6:00-2019 CIPP Cont.
- 7:00- IT Presentation
- 7:30-2019 Budget
- 9:00-Closing Remarks



2019 Budget Timeline





Capital Improvements & Preservation Plan (CIPP)

5-Year Plan: 2019 - 2023

2019 CIPP Fund

Revenues		
2019 Projected Revenues	\$	9,185,616
Fund Balance	\$	21,115,160
TOTAL	\$	30,300,776
TOTAL	<u> </u>	30,300,770
Expenditures		
CIPP ASSUMPTIONS	\$	=
Projected 2019 CIPP Projects	\$	(12,631,326)
104th Avenue Flashing Yellow Arrow Signals	\$	(120,000)
112th Avenue - Potomac to Chambers	\$	(4,037,410)
112TH WIDENING-CHAMBERS TO TOWER	\$	(772,500)
2019 PRG Preservation	\$	(515,000)
27J Ballfield Upgrades & Additions	\$	(625,000)
88TH AVE WIDENING	\$	(459,956)
ADA Compliance	\$	(50,000)
Bison Ridge Site Planning	\$	(50,000)
Bridge Replacement: Potomac	\$	(187,460)
Buffalo Run Grounds Equipment Replacement	\$	(178,000)
Buffalo Run HVAC Replacement	\$	(60,000)
Civic Center Concrete Step Replacement	\$	(30,000)
Civic Center HVAC Retro-commissioning & Rebalance	\$	(125,000)
Civic Center Sidewalk Paver Replacement	\$	(30,000)
Core City Infrastructure Improvements	\$	(1,000,000)
First Creek Outfall System Plan	\$	(30,000)
Irondale Neighborhood Plan "Quick Items"	\$	(300,000)
MSC Exterior Metal Repair	\$	(65,000)
MSC Exterior Wall Sealing	\$	(50,000)
Pavement Management 2019	\$	(1,500,000)
Railroad Intelligent Trans. System Devices & Signs	\$	(160,000)
School Flashing Signage	\$	(55,000)
Sidewalk Connectivity (PRG)	\$	(15,000)
Sidewalk Connectivity/Flatwork (PW)	\$	(261,000)
Traffic Signal Maintenance	\$	(80,000)
US 85/Vasquez Improvements	\$	(1,500,000)
Veteran's Memorial Park	\$	(375,000)
5% Contingency	\$	(579,696)
TOTAL EXPENDITURES	\$	(13,211,021)



5 year CIP Exercise

			•							Subscriber		CCBSD				DFA 0053	2nd Creek	BR Trib	3rd Creek		Facilities	Fleet	
2019		2018 Carry		Solid	ADCO Op		General	Road &	Highway	Fee	CIPP Fund	Use Tax		Parks Impact	Road Impact	Drainage	Drainage	Drainage	Drainage	2K Fund	Retained	Retained	IT Retain
	Funding Source	Over	Trans Tax	Waste	Space	Lottery	Fund	Bridge	User Tax	Channel 8	Balance	Fund	NIGID	Fee	Fee	Impact Fee	Impact Fee	Impact Fee	Impact Fee	Balance	Earnings	Earnings	Earning
	2019 Projected Revenue		1,252,995	796,397	495,894	490,784	1,698,108	511,578	1,735,617	37,826	-	-	187,460	706,034	750,155	75,956	94,307	143,904	2,935	205,666			
	Misc Proceeds																						
	2018 Fund Balance	1,037,410	1,404,005	827,273	483,558	667,973	240,000	548,815	897,999	314,256	6,240,000	625,000	3,182,000	2,181,052	1,083,515	147,910	142,484	574,679	39,232	-	300,000	178,000	
CIPCAC	Subtotal	1,037,410	2,657,000	1,623,670	979,452	1,158,757	1,938,108	1,060,393	2,633,616	352,082	6,240,000	625,000	3,369,460	2,887,086	1,833,670	223,866	236,791	718,583	42,167	205,666	300,000	178,000	1
Rank	2019 Project Name																						
Column1 -	Column2 -	Column3 -	Column4 -	Column5 -	Column6 -	Column7 -	Column8 -	Column9 -	Column10 -	Column11 -	Column12 -	Column13 ~	Column14 ~	Column15 -	Column16 -	Column17 -	Column18 -	Column19 ~	Column20 -	Column22 -	Column23 -	Column24 -	Column2
Assumption																							
Assumption																							
Assumption																							
Assumption																							
	104th Avenue Flashing Yellow Arrow Signals							(120,000)															
	112th Avenue - Potomac to Chambers	(1,037,410)						` , , ,					(3,000,000)										
	1112TH WIDENING-CHAMBERS TO TOWER	(-//		(312,544)									(-,,,		(459,956)								
	2019 PRG Preservation				(100,000)	(415,000)									_ ` , ,								
8	27J Ballfield Upgrades & Additions				(===,===,	(,)						(625,000)											
	88TH AVE WIDENING			(459,956)																			
	ADA Compliance			(,)	(50,000)																		
	Bison Ridge Site Planning				(21,111)	(50,000)																	
	Bridge Replacement: Potomac					(,/							(187,460)										
	Buffalo Run Grounds Equipment Replacement												(,,									(178,000)	
	Buffalo Run HVAC Replacement					(60,000)																	
	Civic Center Concrete Step Replacement					(/															(30,000)		
	Civic Center HVAC Retro-commissioning &																				(00,000)		
	Rebalance																				(125,000)		
	Civic Center Sidewalk Paver Replacement																				(30,000)		_
	Core City Infrastructure Improvements						(1,000,000)														(50,000)		
	First Creek Outfall System Plan																						
	-						(30,000)																-
	MSC Exterior Metal Repair																				(65,000)		4
	Pavement Management 2019							(507,752)	(992,248)														
	Signs								(160,000)														
	School Flashing Signage						(55,000)		(,/														
	Sidewalk Connectivity (PRG)		_		(15,000)		(33,000)																
	Sidewalk Connectivity (PKG) Sidewalk Connectivity/Flatwork (PW)				(13,000)		(261,000)																_
12	Tre 95 Alexand Tanasananah		(1,500,000)				(201,000)																_
12	US 85/Vasquez Improvements 5% Contingency		(75,000)	(38,625)	(27,000)	(26,250)	(82,300)	(31,388)	(61,612)			(31,250)	(159,373)		(22,998)						(15,000)	(8,900)	
			(1,575,000)		(567,000)	(551,250)	(1,728,300)	(659,140)	(1,293,860)			(656,250)	(3,346,833)		(482,954)		-			-		(186,900)	
	Gross Total Funds Remaining Total	(1,057,410)	1,157,000	(811,125) 851,170	439,452	633,757	292,108	432,641	1,401,368	352,082	6,240,000	(050,250)	182,000	2,887,086	1,373,714	223,866	236,791	718,583	42,167	205,666	(315,000)	(186,900)	





2019 General Fund Budget

2019 General Fund Preliminary

Total General Fund Revenue	\$ 71,146,356
General Fund Revenue	\$ 69,221,734
Transfer From 2K Allocation	\$ 837,995
Transfer From Water Acquisition Fund	\$ 530,831
Transfer from General Fund Balance	\$ 555,796
General Fund Expenditures	\$ 70,318,311
Total Operating Budget Expense	\$ 62,192,609
Housing Authority	\$ 60,000
Elected Officials Retirement Fund	\$ 51,360
Transfer to Debt Service	\$ 2,869,743
Transfer to CIPP (Road & Bridge)	\$ 550,490
Transfer to CIPP (Highway User)	\$ 1,748,000
Transfer to CIPP Indirect Allocation Long Term Capital (20%)	\$ 109,552
Transfer to CIPP Fund	\$ 1,698,108
Transfer to Information Technology	\$ 77,800
Transfer to Facility Services	\$ 113,416
Transfer to Fleet Management	\$ 185,000
Transfer to CIPP Fund (General Fund Balance)	\$ 555,796
Transfer to URA Fund-Derby Catalyst	\$ 83,000
Revenues Minus Expenditures (SURPLUS)	\$ 851,482

commerce

2019 2K Fund Preliminary

Total 2K Revenue	\$ 15,010,971
1% Taxes	\$ 14,055,350
Paradise Pool	\$ 288,942
Bison Ridge Recreation Center	\$ 666,679
2K Expenditures	\$ 13,706,806
2K Indirect Salary Allocation	\$ 2,834,543
2K Parks, Recreation	\$ 1,842,393
2K Parks	\$ 409,120
2K Recreation Administration Operations	\$ 209,249
2K Roads	\$ 116,218
2K Indirect Allocation Long Term Capital (20%)	\$ 105,068
2K Indirect Allocation (15%)	\$ 732,928
2K Program Management	\$ 250,000
2K CIPP Fund	\$ 254,716
2K 2014 Debt Service Fund	\$ 4,536,388
2K 2016 Debt Service Fund	\$ 2,670,900
Revenues Minus Expenditures (SURPLUS)	\$ 1,304,165



Legislative Budget

	2018	2019
Personnel Services	\$ 145,036	\$ 152,352
Materials and Supplies	\$ 4,350	\$ 4,550
Services and Charges	\$ 459,389	\$ 517,536
Total Budget	\$ 608,775	\$ 674,438



Salaries Regular	113,324
Salaries Personal Vehicle Reimbursement	28,200.00
Retirement Benefits FICA/Match	8,775
Retirement Benefits Medicare/Match	2,053
Facility Services Allocation General	21,183.00
Computer Allocation General	13,043.00

Outside Services General	
ADCO Commissioners and Mayors Youth Award	850
ADCO Commissioners and Mayors Youth Award - Dinner	2,000
ADCO Youth Initiative (ACYI)	10,000
Employee/Resident Relations	6,950
LiveWell Commerce City	22,000
Sand Creek Greenway Partnership	25,000
Win Win Coalition	1,000
Negotiation	40,000
Total	107,800



Youth Commission	Total	28,200 38,200
Senior Commission		5,000
Cultural Council		5,000
Outside Services Board/Commission Recognition		

Career Development Membership & Dues		
Colo Municipal League (CML)		24,473
Commerce City Rotary		4,200
Denver Regional Council of Govts (DRCOG)		13,700
Metro Mayors Caucus - Civic Results		4,600
NATA - City of Westminster		1,200
National League of Cities (NLC)		3,815
Natl Org to Insure Sound Controlled Environment (NOISE)		1,155
Northeast Transportation Connections		5,000
Regional Air Quality Control (RAQC)		5,100
	Total	63,243

Career Development Meetings		
1:1's, ADCOG, Meetings and Retreats		5,000
Conference and Travel		67,355
Expenses		
	Total	72,355



Career Development Training	1,800
Career Development Discretionary Funds	4,500
Equipment Maintenance Cell Phone Maintenance/Services	20,736
Non-City Agency Grant Program General	145,000

Non-City Agency Grant Program Golf Tournaments		
27J Education Foundation		2,500
ADCO Commissioners (The Senior Hub)		1,000
CASA Foundation		400
Commerce City Business & Professionals Association		650
Commerce City Rotary		1,000
Community Reach Center		1,000
Jacob Bustos Memorial Scholarship		360
Landmark Academy Foundation		1,000
Quality Community		1,500
Foundation		
Steve Vincel Annual Tournament		300
Stout Street Foundation		1,200
	Total	10,910



Non-City Agency Grant Program Non-City Agency Grants		
ACED - A-List Event		2,200
ACSD 14 Education Foundation - 14er Fest		2,500
Adams County 4H Benefit Dinner		250
Backpacks to Briefcases Luncheon		400
Boys & Girls Club Annual Gala		3,500
Commerce City Historical Society Annual Luncheon		200
Friends of the Front Range Refuges Event		2,500
Kids First Annual Fundraising Event		1,800
Metro North Chamber Gala		1,800
Precious Child Annual Fundraising Event		2,500
Quality Community Foundation Annual Fundraiser		500
Rotary Trap & Clays Invitational		500
SABOR		600
	Total	19,250

Office Supplies General		750
Operating Supplies General		
Community Promotion		500
Employee Years of Service Award		1,500
Logo Apparel for City Council		1,800
	Total	3,800

Commerce

Development Fee's

Description	Fiscal	Calendar 2015	Fisc	al Calendar 2016	Fisca	l Calendar 2017		cal Calendar 2018 as of 8/6/2018
004 - Contractors Licenses	\$	54,599	\$	70,435	\$	115,869	\$	44,253
007 - Building Permits	\$	904,987	\$	1,452,504	\$	1,807,587	\$	1,262,712
009 - Excavation Permits	\$	545,259	\$	630,703	\$	640,859	\$	498,938
006 - Plan Check Fees	\$	232,804	\$	502,762	\$	535,609	\$	326,119
Total	\$	1,737,649		2,656,404	\$	3,099,925	·	\$ 2,132,021

Estimate using 2017 Data – Impact of Moratorium

85% Plan Check Fees \$455,268

16% Building Permit Fees \$289,214

Total Revenue Impact \$744,482



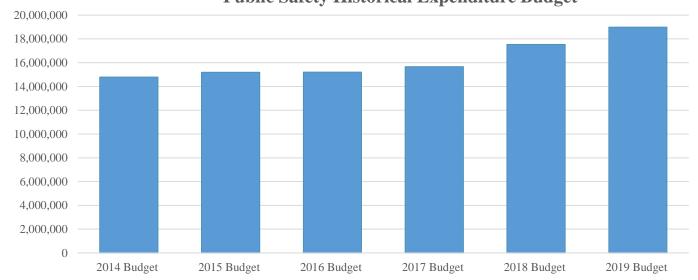
2019 Work Plan Objective

- Council Goal Promote a balanced and thriving city economy
- Outcome Balanced mix of land uses
 - Strategy Evaluate placing a moratorium on development fees by December 31, 2019 as a way to incentivize new retail and office development.
 - Tactics
 - Complete an analysis on the potential impact this action could have on the City.
 - Create a cross-departmental working group to assist with the analysis.
 - Collect current development fee schedules, revenues and market growth information.
 - Collect program and impact information from other communities with similar fee waivers to use as case studies.
 - Evaluate hiring a real estate consultant.
 - Finalize and present the analysis and action recommendation to City Council for potential adoption.

Commerce

Public Safety Budget

Public Safety Historical Expenditure Budget

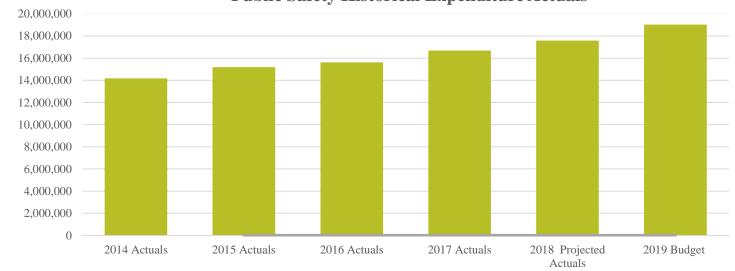


2014 Budget	2015 Budget	2016 Budget	2017 Budget	2018 Budget	2019 Budget
14,783,634	15,190,066	15,208,846	15,661,784	17,531,023	19,358,458
	3%	0%	3%	12%	9%



Public Safety Expenditure





2014 Actuals	2015 Actuals	2016 Actuals	2017 Actuals	2018 Projected Actuals	2019 Budget
14,133,635	15,134,571	15,574,130	16,638,253	17,531,023	19,358,458
	7%	3%	7%	5%	9%



2017 Public Safety Total Budget

2017 Public Safety Budget (3% Growth From Prior Year)											
	Administration	Sup	port Operations	Patr	ol Operations	C	ommunity Justice	Ε	mergency		Total
2017 Public Safety Budget	\$ 1,276,609	\$	5,216,507	\$	8,606,812	\$	343,653	\$	218,203	\$	15,661,784
			Enhand	ceme	nt Requests	*					
Request Title	Request Type		Cost								Total
PD IT Technician	New Position	\$	80,402							\$	80,402
Ford F150	New Vehicle	\$	35,000							\$	35,000
Request Total										\$	115,402
				Gran	d Total						
Total 2017 Public Safety										\$	15,777,186
*2017 Enhancements are alloc	ated to the Fleet and	IT line	S								



2018 Public Safety Total Budget

	201	8 Pu	blic Safety Bud	lget (12% Growth	ı From	Prior Year)			
	Administration	Su	pport Operations	Pati	rol Operations	Comi	munity Justice	Е	mergency	Total
2018 Public Safety Budget	\$ 1,102,157	\$	5,445,411	\$	9,860,953	\$	361,358	\$	224,620	\$ 16,994,499
			Re-	-app	ropriation					
Request Title	Cost									Total
Livescan Mugshot System	\$ 6,995									\$ 6,995
Ralston House	\$ 105,459									\$ 105,459
Request Total										\$ 112,454
			Enhand	ceme	ent Requests	*				
Request Title	Request Type		Cost							Total
G4S Officer	New Position	\$	31,264							\$ 31,264
Patrol Sergeants Reclass	Enhancement	\$	13,806							\$ 13,806
Overtime	Enahncement	\$	300,000							\$ 300,000
SATF Position	New Position	\$	79,000							\$ 79,000
Request Total										\$ 424,070
				Gran	d Total					
Total 2018 Public Safety Bu	dget									\$ 17,531,023
DOJ Funding	Enhancement	\$	150,000							\$ 150,000
Total Funding Allocated to F	Public Safety									\$ 17,681,023
*DOJ Proposed Funding is in th	e Internal Services	Line								

2019 Public Safety Total Budget

				2019 P	Publ	ic Safety Budget					
	Α	dministration	Su	pport Operations	Pa	atrol Operations	Co	mmunity Justice	E	mergency	Total
2019 Public Safety Budget	\$	1,136,305	\$	5,517,031	\$	9,845,023	\$	384,670	\$	245,858	\$ 17,128,887
				Enhar	ncer	ment Requests*					
Request Title		Request Type		Cost		<u> </u>					Total
CSI Tecnician		New Position	\$	42,862							\$ 42,862
2 Patrol Sergeants		New Position	\$	280,916							\$ 280,916
Encampment Mitigation	F	Enhancement	\$	50,000							\$ 50,000
SWAT Vests	F	Enahncement	\$	19,885							\$ 19,885
MRAP		Equipment	\$	2,500							\$ 2,500
Patrol Area Conversion		Equipment	\$	20,000							\$ 20,000
Commander		New Position	\$	146,190							\$ 146,190
School Resources Officer		New Position	\$	300,000							\$ 300,000
Digital Records Technician		New Position	\$	67,092							\$ 67,092
Conex Container		Equipment	\$	8,000							\$ 8,000
Request Total											\$ 937,445
					Gra	and Total					
Total 2019 Public Safety											\$ 18,066,332
				0	ver	Hire Costs*					
Position		Salary		Benefits		Retirement		MEDICARE			Total
Patrol Officer 1	\$	71,827	\$	25,534	\$	4,310	\$	1,041			\$ 102,713
Patrol Officer 2	\$	71,827	\$	25,534	\$	4,310	\$	1,041			\$ 102,713
Patrol Officer 3	\$	71,827	\$	25,534	\$	4,310	\$	1,041			\$ 102,713
Patrol Officer 4	\$	71,827	\$	25,534	\$	4,310	\$	1,041			\$ 102,713
Patrol Officer 5	\$	71,827	\$	25,534	\$	4,310	\$	1,041			\$ 102,713
Patrol Officer 6	\$	71,827	\$	25,534	\$	4,310	\$	1,041			\$ 102,713
Patrol Officer 7	\$	71,827	\$	25,534	\$	4,310	\$	1,041			\$ 102,713
Patrol Officer 8	\$	71,827	\$	25,534	\$	4,310	\$	1,041			\$ 102,713
Patrol Officer 9	\$	71,827	\$	25,534	\$	4,310	\$	1,041			\$ 102,713
Patrol Officer 10	\$	71,827	\$	25,534	\$	4,310	\$	1,041			\$ 102,713
Request Total											\$ 1,027,126
				Re	e-ap	propriation					
Request Title		Cost									Total
PD Network	\$	250,000									\$ 250,000
Mobile Messaging Board	\$	15,000									\$ 15,000
Request Total											\$ 265,000

19,358,458

*PD E-Citation System 100K (open for discussion)

Total Funding Allocated to Public Safety

^{*}The Commander and one Patrol Sergeant will be hired at mid-year.

^{*}Benefits are charged to the Internal Services line and Vehicles are allocated though Fleet Management.

Summary

2019 Budget Requests Initial Decisions									
Yes	\$	18,636,056							
No	\$	9,592,213							
Total Requests	\$	28,128,269							

2019 Budget Request	Totals	Yes
City Manager	\$ 68,600	\$ -
Community Development	\$ 390,837	\$ 106,837
Contingency	\$ 200,000	\$ 200,000
Economic Development	\$ 375,000	\$ 175,000
Finance	\$ 165,550	\$ 28,528
Human resources	\$ 13,000	\$ -
IT	\$ 421,800	\$ 112,800
Legal	\$ 113,539	\$ 113,539
Parks, Recreation, and Golf	\$ 4,286,564	\$ 3,616,567
Public Safety	\$ 2,568,306	\$ 937,445
Public Safety*	\$ 1,027,126	\$ 1,027,126
Public Works	\$ 18,497,947	\$ 12,318,214
Total Requests	\$ 28,128,269	\$ 18,636,056

^{*} Includes 10 Public Safety Over Hires



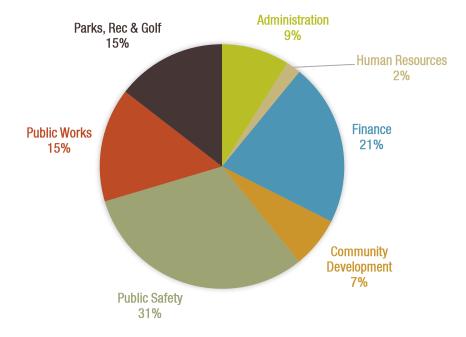
Dudwat Fabruaran	Davis On soution Counties Falsens and	d 01.0E0	YES
Budget Enhancement	Parks Operating Supplies Enhancement	\$ 21,350 \$ 23,000	YES
Budget Enhancement	Parks Water Budget Increases		YES
Budget Enhancement	Parks Outside Services Enhancement	\$ 20,000	YES
Budget Enhancement	Contingency	\$ 200,000	NO NO
Budget Enhancement	Seed Funding-Sm Business Revolving Loan Fund	\$ 200,000	YES
Budget Enhancement	Aerotropolis Marketing Committee-Phase III Work	\$ 175,000	
New Position - Without Vehicle	Assistant City Attorney	\$ 113,538	YES
Special Consideration	Eight (8) Two-way handset radios and related equipment	\$ 34,000	NO
Budget Enhancement	Court Appointed Attorneys	\$ 28,528	YES
Facility Renovation	HR Conference Room and Storage	\$ 13,000	NO
Facility Renovation	Court Office Remodel	\$ 100,000	NO
IT Request	Finance Conference Room Touch Screen Upgrade	\$ 16,000	NO - CURRENT YEAR FUNDING
IT Request	IT Security and Event Management System	\$ 35,000	YES
IT Request	Council Chambers AV Replacement	\$ 284,000	NO
IT Request	AV Hardware Management Software	\$ 25,000	NO
IT Request	Adobe Acrobat Pro Upgrades	\$ 7,800	YES
New Position - With Vehicle	Crime Scene Investigation Technician	\$ 42,862	YES
New Position - Without Vehicle	Administrative Specialist III	\$ 66,318	NO
New Position - Without Vehicle	Administrative Specialist II - Support Services	\$ 58,742	NO
New Position - Without Vehicle	Digital Records Technician	\$ 67,092	YES
IT Request	PD Network	\$ 250,000	NO
New Position - With Vehicle	2 Patrol Sergeants	\$ 280,916	YES
New Position - With Vehicle	Community Services Supervisor	\$ 136,868	NO
New Position - Without Vehicle	Administrative Specialist III	\$ 63,858	NO
New Position - Without Vehicle	Administrative Specialist II	\$ 58,742	NO
New Position - Without Vehicle	Patrol Sergeants (2)	\$ 277,736	NO
New Position - Without Vehicle	Community Service Officers (2)	\$ 240,743	NO
Special Consideration	Storm water & Drainage Standards Rewrite	\$ 50,000	NO
IT Request	Financial Transparency and Accountability through OpenGov	\$ 21,022	NO - CURRENT YEAR FUNDING

Budget Enhancement	Health and Safety Issues from Encampments	\$ 50,000	YES
Budget Enhancement	Green Waste Events	\$ 11,864	YES
CIPP	112th Ave Potomac to Chambers	\$ 3,695,677	YES
CIPP	120th Ave. Widening - Chambers to Buckley	\$ 3,000,000	YES
CIPP	104th Ave. Traffic Signals	\$ 2,370,000	NO
CIPP	104th Flashing Yellow Arrow	\$ 120,000	YES
CIPP	112th Ave. Widening - Chambers to Tower	\$ 772,500	YES
CIPP	Water and Stormwater	\$ 1,500,000	YES
CIPP	88th Ave Widening	\$ 459,956	YES
CIPP	Derby: Monaco & 72nd Pl. Intersection Repair	\$ 300,000	NO
CIPP	Derby Entryway Signage	\$ 52,000	NO
CIPP	Dahlia Improvements- Adams County Match	\$ 1,000,000	NO
CIPP	Pavement Management 2019	\$ 1,500,000	YES
CIPP	Kearney Street Drainage Improvements	\$ 120,000	NO
CIPP	Railroad Intelligent Trans. System Devices and Signs	\$ 160,000	YES
CIPP	First Creek Outfall System Plan	\$ 30,000	YES
CIPP	Irondale Neighborhood Plan "Quick Items"	\$ 500,000	YES
CIPP	School Flashing Signage	\$ 55,000	YES
CIPP	US 85/Vasquez Improvements	\$ 1,500,000	YES
CIPP	2019 PRG Preservation	\$ 515,000	YES
CIPP	Traffic Signal	\$ 470,000	NO
CIPP	Traffic Signal Maintenance	\$ 80,000	YES
CIPP	Comp Plan	\$ 250,000	YES
CIPP	Bridge Replacement	\$ 187,460	YES
CIPP	Sidewalk Connectivity (PRG)	\$ 15,000	YES
CIPP	Sidewalk Connectivity/Flatwork (PW)	\$ 261,000	YES
Furniture and Equipment	Patrol Lasers	\$ 9,400	NO - CURRENT YEAR FUNDING
Furniture and Equipment	Mobile Messaging Board	\$ 15,000	NO
Furniture and Equipment	Speed Capturing Devices	\$ 12,498	NO - CURRENT YEAR FUNDING
Vehicle Request	Open Space Tractor Implements	\$ 62,000	NO

Facility Renovation	Eagle Pointe Elevator	\$ 155,000	NO - CURRENT YEAR FUNDING
CIPP	Bison Ridge Site Planning	\$ 50,000	YES
CIPP	Buffalo Run HVAC Replacement	\$ 60,000	YES
CIPP	Buffalo Run Grounds Equipment Replacement	\$ 178,000	YES
CIPP	Civic Center HVAC Retro-commissioning & Rebalance	\$ 125,000	YES
CIPP	Civic Center Sidewalk Paver Replacement	\$ 30,000	YES
CIPP	MSC Exterior Metal Repair	\$ 65,000	YES
CIPP	Core City Infrastucture Replacements	\$ 1,500,000	YES
CIPP	Facility Master Plan	\$ 200,000	NO
CIPP	MSC Exterior Wall Sealing	\$ 50,000	YES
CIPP	Civic Center Concrete Step Replacement	\$ 30,000	YES
CIPP	ADA Plan	\$ 79,000	NO
CIPP	ADA Compliance	\$ 50,000	YES
Budget Enhancement	1 Building Attendant Foreman & 3 Building Attendants	\$ 75,780	NO
Budget Enhancement	Bison Ridge Full Year Omnibus Operating Enhancement	\$ 1,428,699	YES
Special Consideration	Rewrite pavement standards/update management plan	\$ 35,000	NO
IT Request	SecurPlex System Upgrade	\$ 70,000	YES
IT Request	Facilities Management Software Solution	\$ 43,853	NO
New Position - With Vehicle	Facilities Maintenance Technician	\$ 93,416	YES
New Position - Without Vehicle	New FT Planner	\$ 11,945	YES
New Position - Without Vehicle	New Limited Term Planner FT	\$ 94,892	YES
Special Consideration	Lighting Standards	\$ 5,000	NO
Special Consideration	Engineering Specification Rewrite	\$ 100,000	NO
New Position - Without Vehicle	Development Review Engineer	\$ 110,608	YES
CIPP	Outdoor Warning Towers 2019	\$ 84,143	NO
New Position - With Vehicle	School Resource Officers (3)	\$ 300,000	YES
New Position - Without Vehicle	Criminal Investigative Technician	\$ 73,207	NO
Facility Renovation	Patrol Area Conversion	\$ 20,000	YES
Furniture and Equipment	SWAT Vests	\$ 19,885	YES
Budget Enhancement	Overtime for Department	\$ 167,906	NO

Special Consideration	MRAP	\$ 2.500	YES
Special Consideration	Conex Storage (Shipping) Container	\$ 8,000	YES
New Position - With Vehicle	Commander	\$ 137,500	YES
Furniture and Equipment	Pepperball Guns	\$ 5,000	NO - CURRENT YEAR FUNDING
Furniture and Equipment	40 mm Multi-Launcher Low Lethal Device	\$ 5,000	NO - CURRENT YEAR FUNDING
Furniture and Equipment	Low Lethal Munitions	\$ 5,700	NO
CIPP	Veteran's Memorial Park	\$ 375,000	YES
CIPP	Ballfield Replacement	\$ 625,000	YES
Budget Enhancement	Variable Hour Fitness Attendant (Bison Ridge)	\$ 28,549	YES
Budget Enhancement	Variable Hour Fitness Attendant (Eagle Pointe)	\$ 28,549	YES
Budget Enhancement	Fitness Staff Wear (Bison Ridge)	\$ 1,500	NO
Budget Enhancement	Fitness Staff Wear (Eagle Pointe)	\$ 1,500	NO
IT Request	Group Ex Pro Software	\$ 1,000	NO
IT Request	Tablets for Personal Training Needs (Bison Ridge)	\$ 3,600	NO
IT Request	Tablets for Personal Training Needs (Eagle Pointe)	\$ 3,600	NO
New Position - Without Vehicle	Recreation Assistant - Facilities Eagle Pointe Recreation Center	\$ 57,300	YES
New Position - Without Vehicle	Recreation Assistant - Facilities Bison Ridge Recreation Center	\$ 57,300	YES
Budget Enhancement	Variable Hour Active Adult Activity Assistant	\$ 28,549	YES
Budget Enhancement	Expansion of School Age Programs	\$ 10,608	YES
Budget Enhancement	VHE specialist position for youth services (32 hours/week)	\$ 30,113	YES
IT Request	Mobile phones for VHE specialists (smart phones preferred)	\$ 2,660	NO - CURRENT YEAR FUNDING
New Position - Without Vehicle	Building Attendant	\$ 30,000	NO
New Position - Without Vehicle	Golf Restaurant	\$ 49,700	YES
New Position - Without Vehicle	Golf Restaurant	\$ 24,850	YES
Budget Enhancement	Memorial Day parade live music band	\$ 3,600	NO
New Position - Without Vehicle	Videographer and Visual Storyteller position	\$ 65,000	NO-ADD \$40,000 SERVICES
Budget Enhancement	Street Banners	\$ 7,200	NO
Budget Enhancement	PD E-Citation System	\$ 100,000	DISCUSS

2019 Primary Government Expenses



	2019 Primary Government Expenses												
Administration	Administration Human Resources Finance Community Development Public Safety Public Works Parks, Rec & Golf												
\$ 5,163,360	\$ 1,125,913	\$ 12,449,057	\$ 3,897,967	\$ 18,066,332	\$ 8,731,059	\$ 8,401,340							



2019 Budget Compared to 2018 Budget

	2018 Primary Government Expenses												
Administration	Administration Human Resources Finance Community Development Public Safety Public Works Parks, Rec & Golf												
\$ 4,707,223 \$ 1,089,397 \$ 11,723,029 \$ 3,825,041 \$ 17,531,023 \$ 8,034,426 \$ 8,136,579													

	2019 Primary Government Expenses												
Administration	Administration Human Resources Finance Community Development Public Safety Public Works Parks, Rec & Golf												
\$ 5,163,360	\$ 1,125,913	\$ 12,449,057	\$ 3,897,967	\$ 18,066,332	\$ 8,731,059	\$ 8,401,340							





Questions



Budget Requests Background Information

2019 – Outcomes Organized by Council Goals



City Council Top Priorities

- 1. Promote a Balanced and Thriving City Economy.
 - 1. Balanced Mix of Land Uses
 - 2. Location of Choice for Primary Employers
- 2. Promote Efficient and Effective City Government to Improve Levels of Service.
 - 1. Be an Employer of Choice
 - 2. A Healthy and Safe Workplace
 - 3. Reliable, Scalable, and Secure Technology
 - 4. Efficient and Effective Business Processes
 - 5. Financial and Compliance Stability
- 3. Develop and Maintain Public Infrastructure to Improve Community Appearance and Encourage Continued Development.
 - 1. Aesthetically Pleasing Neighborhoods Free from Noise and Hazards
 - 2. Safe, multi-modal travel network
 - 3. Safe and sustainable public facilities
 - 4. High-Quality Natural and Built Environment
 - 5. Sense of historic and cultural significance
- 4. Promote Resident Health, Safety and Education.
 - 1. Sense of Safety in Neighborhoods and Personal Security
 - 2. Fair and Impartial Administration of Justice
 - 3. Active Living and Healthy Lifestyles for all Residents
- 5. Improve Community Involvement and Trust.
 - 1. Accessible, Reliable, and Transparent Information
 - 2. Participatory and Inclusive Community



1.1 Balanced Mix of Land Uses (**PRIORITY**)

Budget Enhancement	PRG	Parks Operating Supplies Enhancement	\$ 21,350	YES
Budget Enhancement	PRG	Parks Water Budget Increases	\$ 23,000	YES
Budget Enhancement	PRG	Parks Outside Services Enhancement	\$ 20,000	YES

1.2 Location of Choice for Primary Employers (PRIORITY)

Budget Enhancement	ED	Seed Funding-Sm Business Revolving Loan Fund	\$ 200,000	NO
Budget Enhancement	ED	Aerotropolis Marketing Committee-Phase III Work	\$ 175,000	YES
New Position- Without				YES
Vehicle	LEGAL	Assistant City Attorney	\$ 113,538	

2.1 Be an Employer of Choice

Special Consideration	CD	Eight (8) Two-way handset radios and related equipment	\$ 34,000	NO
Budget Enhancement	FD	Court Appointed Attorneys	\$ 28,528	YES
Facility Renovation	HR	HR Conference Room and Storage	\$ 13,000	NO

2.2 A Healthy and Safe Workplace

Facility Renovation	FD	Court Office Remodel	\$	100,000	NO	
---------------------	----	----------------------	----	---------	----	--

2.3 Reliable, Scalable, and Secure Technology

IT Request	FD	Finance Conference Room Touch Screen Upgrade	\$ 16,000	NO - CURRENT YEAR FUNDING
IT Request	IT	IT Security and Event Management System	\$ 35,000	YES
IT Request	IT	Council Chambers AV Replacement	\$ 284,000	NO/REAPP
IT Request	IT	AV Hardware Management Software	\$ 25,000	NO/REAPP
IT Request	IT	Adobe Acrobat Pro Upgrades	\$ 7,800	YES

2.4 Efficient and Effective Business Practices

New Position - With Vehicle	PS	Crime Scene Investigation Technician	\$ 42,862	YES
New Position - Without Vehicle	PS	Administrative Specialist III	\$ 66,318	NO
New Position - Without Vehicle	PS	Administrative Specialist II - Support Services	\$ 58,742	NO
New Position - Without Vehicle	PS	Digital Records Technician	\$ 67,092	YES
IT Request	PS	PD Network	\$ 250,000	NO/REAPP
New Position - With Vehicle	PS	2 Patrol Sergeants	\$ 280,916	YES
New Position - With Vehicle	PS	Community Services Supervisor	\$ 136,868	NO
New Position - Without Vehicle	PS	Administrative Specialist III	\$ 63,858	NO
New Position - Without Vehicle	PS	Administrative Specialist II	\$ 58,742	NO
New Position - Without Vehicle	PS	Patrol Sergeants (2)	\$ 277,736	NO
New Position - Without Vehicle	PS	Community Service Officers (2)	\$ 240,743	NO
Special Consideration	PW	Storm water & Drainage Standards Rewrite	\$ 50,000	NO
Budget Enhancement	PW	PD E-CITATION SYSTEM	\$ 100,000	DISCUSS

2.5 Financial Compliance and Stability

IT Request	FD	Financial Transparency and Accountability through OpenGov	\$ 21,022	NO - CURRENT YEAR FUNDING
Budget Enhancement		Contingency	\$ 200,000	YES

3.1 Aesthetically Pleasing Neighborhoods Free from Noise and Hazards (**PRIORITY**)

Budget Enhancement	PS	Health and Safety Issues from Encampments	\$ 50,000	YES
Budget Enhancement	PW	Green Waste Events	\$ 11,864	YES

3.2 Safe, Multi-Modal Travel Network (**PRIORITY**)

Vehicle Request	PRG	Open Space Tractor Implements	\$ 62,000	NO
Facility Renovation	PRG	Eagle Pointe Elevator	\$ 155,000	NO - CURRENT YEAR FUNDING

3.2 Safe, Multi-Modal Travel Network (PRIORITY)

CIPP	PW	112th Ave Potomac to Chambers	\$ 4,037,410	YES
CIPP	PW	120th Ave. Widening - Chambers to Buckley	\$ 1,000,000	NO
CIPP	PW	104th Ave. Traffic Signals	\$ 2,370,000	NO/REAPP
CIPP	PW	104th Flashing Yellow Arrow	\$ 120,000	YES
CIPP	PW	112th Ave. Widening - Chambers to Tower	\$ 772,500	YES
CIPP	PW	Water and Stormwater	\$ 1,500,000	YES
CIPP	PW	88th Ave Widening	\$ 459,956	YES
CIPP	PW	Derby: Monaco & 72nd Pl. Intersection Repair	\$ 300,000	NO
CIPP	PW	Derby Entryway Signage	\$ 52,000	NO
CIPP	PW	Dahlia Improvements- Adams County Match	\$ 1,000,000	NO
CIPP	PW	Pavement Management 2019	\$ 1,500,000	YES
CIPP	PW	Kearney Street Drainage Improvements	\$ 120,900	NO
CIPP	PW	Railroad Intelligent Trans. System Devices and Signs	\$ 160,000	YES
CIPP	PW	First Creek Outfall System Plan	\$ 30,000	YES
CIPP	PW	Irondale Neighborhood Plan "Quick Items"	\$ 320,000	NO
CIPP	PW	School Flashing Signage	\$ 55,000	YES
CIPP	PW	US 85/Vasquez Improvements	\$ 1,500,000	YES
CIPP	PRG	2019 PRG Preservation	\$ 515,000	YES
CIPP	PW	Traffic Signal	\$ 470,000	NO
CIPP	PW	Traffic Signal Maintenance	\$ 80,000	YES
CIPP	CD	Comp Plan	\$ 250,000	NO
CIPP	PW	Bridge Replacement	\$ 187,460	YES
CIPP	PRG	Sidewalk Connectivity (PRG)	\$ 15,000	YES
CIPP	PW	Sidewalk Connectivity/Flatwork (PW)	\$ 261,000	YES
Furniture and Equipment	PS	Patrol Lasers	\$ 9,400	NO - CURRENT YEAR FUNDING
Furniture and Equipment	PS	Mobile Messaging Board	\$ 15,000	NO/REAPP
Furniture and Equipment	PS	Speed Capturing Devices	\$ 12,498	NO - CURRENT YEAR FUNDING

3.3 Safe and Sustainable Public Facilities (PRIORITY)

CIPP	PRG	Bison Ridge Site Planning	\$ 50,000	YES
CIPP	PW	Buffalo Run HVAC Replacement	\$ 60,000	YES
CIPP	PRG	Buffalo Run Grounds Equipment Replacement	\$ 178,000	YES
CIPP	PW	Civic Center HVAC Retro-commissioning & Rebalance	\$ 125,000	YES
CIPP	PW	Civic Center Sidewalk Paver Replacement	\$ 30,000	YES
CIPP	PW	MSC Exterior Metal Repair	\$ 65,000	YES
CIPP	PW	Core City Infrastucture Replacements	\$ 1,500,000	YES
CIPP	PW	Facility Master Plan	\$ 200,000	NO
CIPP	PW	MSC Exterior Wall Sealing	\$ 50,000	YES
CIPP	PW	Civic Center Concrete Step Replacement	\$ 30,000	YES
CIPP	PW	ADA Plan	\$ 79,000	YES
CIPP	PRG	ADA Compliance	\$ 50,000	YES
Budget Enhancement	PW	1 Building Attendant Foreman & 3 Building Attendants	\$ 75,780	NO
Budget Enhancement	PRG	Bison Ridge Full Year Omnibus Operating Enhancement	\$ 1,428,699	YES
Special Consideration	PW	Rewrite pavement standards/update management plan	\$ 35,000	NO
IT Request	IT	SecurPlex System Upgrade	\$ 70,000	YES
IT Request	PW	Facilities Management Software Solution	\$ 43,853	NO
New Position - With Vehicle	PW	Facilities Maintenance Technician	\$ 93,416	YES

3.4 High-Quality, Natural and Built Environment

New Position - Without Vehicle	CD	New FT Planner	\$ 11,945	YES
New Position - Without Vehicle	CD	New Limited Term Planner FT	\$ 94,892	YES
Special Consideration	PW	Lighting Standards	\$ 5,000	NO
Special Consideration	PW	engineering Specification Rewrite	\$ 100,000	NO
New Position - Without Vehicle	PW	Development Review Engineer	\$ 110,608	YES

4.1 Sense of Safety in Neighborhoods and Personal Security (PRIORITY)

CIPP	PS	Outdoor Warning Towers 2019	\$ 84,143	NO
New Position - With Vehicle	PS	School Resource Officers (3)	\$ 430,137	NO
New Position - Without Vehicle	PS	Criminal Investigative Technician	\$ 73,207	NO
Facility Renovation	PS	Patrol Area Conversion	\$ 20,000	YES
Furniture and Equipment	PS	SWAT Vests	\$ 19,885	YES
Budget Enhancement	PS	Overtime for Department	\$ 167,906	NO
Special Consideration	PS	MRAP	\$ 2,500	YES
Special Consideration	PS	Conex Storage (Shipping) Container	\$ 8,000	YES

4.2 Fair and Impartial Administration of Justice

New Position - With Vehicle	PS	Commander	\$ 146,190	YES
Furniture and Equipment	PS	Pepperball Guns	\$ 5,000	NO - CURRENT YEAR FUNDING
Furniture and Equipment	PS	40 mm Multi-Launcher Low Lethal Device	\$ 5,000	NO - CURRENT YEAR FUNDING
Furniture and Equipment	PS	Low Lethal Munitions	\$ 5,700	NO

4.3 Safe and Sustainable Public Facilities (**PRIORITY**)

CIPP	PRG	Veteran's Memorial Park	\$ 375,000	YES
CIPP	PRG	Ballfield Replacement	\$ 625,000	YES
Budget Enhancement	PRG	Variable Hour Fitness Attendant (Bison Ridge)	\$ 28,549	YES
Budget Enhancement	PRG	Variable Hour Fitness Attendant (Eagle Pointe)	\$ 28,549	YES
Budget Enhancement	PRG	Fitness Staff Wear (Bison Ridge)	\$ 1,500	NO
Budget Enhancement	PRG	Fitness Staff Wear (Eagle Pointe)	\$ 1,500	NO
IT Request	PRG	Group Ex Pro Software	\$ 1,000	NO
IT Request	PRG	Tablets for Personal Training Needs (Bison Ridge)	\$ 3,600	NO
IT Request	PRG	Tablets for Personal Training Needs (Eagle Pointe)	\$ 3,600	NO

4.3 Safe and Sustainable Public Facilities Continued (PRIORITY)

New Position - Without Vehicle	PRG	Recreation Assistant - Facilities Eagle Pointe Recreation Center	r \$	57,300	YES
New Position - Without Vehicle	PRG	Recreation Assistant - Facilities Bison Ridge Recreation Center	\$	57,300	YES
Budget Enhancement	PRG	Variable Hour Active Adult Activity Assistant	\$	28,549	YES
Budget Enhancement	PRG	Expansion of School Age Programs	\$	10,608	YES
Budget Enhancement	PRG	VHE specialist position for youth services (32 hours/week)	\$	30,113	YES
IT Request	PRG	Mobile phones for VHE specialists (smart phones preferred)	\$	2,660	NO - CURRENT YEAR FUNDING
New Position - Without Vehicle	PW	Building Attendant	\$	30,000	NO
New Position - Without Vehicle	PRG	Golf Restaurant	\$	49,700	YES
New Position - Without Vehicle	PRG	Golf Restaurant	\$	24,850	YES

5.2 Participatory and Inclusive Community

Budget Enhancement	СМ	Memorial Day parade live music band	\$ 3,600	NO
New Position - Without Vehicle	СМ	Videographer and Visual Storyteller position	\$ 65,000	NO-ADDITIONAL FUNDING ADDED
Budget Enhancement	PW	Street Banners	\$ 7,200	NO



CIPP Background Information

	Project	Description	Years	2019 Cost	Fund Sources	
	104 th Flashing Yellow Arrows	Adds flashing yellow arrows to traffic signals	2019	120,000	Rd & Bridge	
3	112 th Ave. construction	Construction: Potomac to Chambers	2019-2020	*4,037,410 (26,000,000)	CIPP fb (Future Growth), NIGID	**
	112 th Ave. widening	Design & Prep Work: Chambers to Tower	2019-2022	772,500	Solid Waste & Rd Impact	**
	2019 PRG Preservation	Various park shelter & play equip. updates	2019	515,000	AdCo Open Space & Lottery	
8	27J Ballfield Upgrades	Upgrades & additions to allow City use	2019	625,000	27J Tax Fund	
1	88 th Ave. widening	Widening 88 th Ave.: Hwy 2 to 176	2019-2021	459,956	Solid Waste	
	ADA Compliance	Parks projects identified by ADA audit	2019	50,000	AdCo Open Space	

^{*}Addition to \$4 million from 2K & \$1,868,025 from Second Creek Basin in project This 7

^{**} partial funding

Project	Description	Years	2019 Cost	Fund Sources
Bison Ridge Site Planning	Develop plan for use of 10 acres at Bison Ridge	2019	50,000	AdCo Open Space
Bridge Replacement	Replace Potomac Street bridge over O'Brian	2019-2021	187,460	NIGID
Buffalo Run HVAC Replace	Replacing HVAC unit on Club House	2019	60,000	Lottery
Core City Infrastructure	Improvements in the historic part of city	2019	1,000,000	General Fund
First Creek Outfall Sys. Plan	Creates Urban Drainage plan for First Creek	2019	30,000	General Fund
Irondale Plan	"Quick Items"	2019	300,000	General Fund
Pavement management	Improvements called for in pave. man. plan	2019	1,500,000	Rd & Bridge & Hwy User Tax
Railroad Intell. Trans System	Installation of devices & signs	2019	160,000	Hwy User Tax

** partial funding

	Project	Description	Years	2019 Cost	Fund Sources
	School Flashing Signage	Install flashing signal at Kearney Middle School	2019	55,000	General Fund
	PRG Sidewalk Connectivity	Replacing damaged parks & trails concrete	2019	15,000	AdCo Open Space
	PW Sidewalks & Concr. Flatwork	Install where gaps exist & install ADA ramps	2019	261,000	General Fund
	Traffic Signal Maintenance	Evaluate, replace, or update signal equip.	2019	80,000	Hwy User Tax
12	US 85/Vasquez Area Improve.	Staff working w/ CDOT to identify projects	2019- 2020	1,500,000	Transportation Tax
	Veterans Memorial Park	Renovation: replace shelters & playground	2019	375,000	AdCo Open Space
*	MHGP Storm Detention Pond	Enlarge/Improve storm water pond, 64th & Holly	2019- 2023	1,500,000	Proceeds of ** URA land sale

^{*\$} amount & timing depends on land sales; cost est. \$2 million+

^{**} partial funding

Projects Recommended but not Funded*

	Project	Description	Years	2019 Cost	Fund Sources
3	112 th Ave. widening	Widening & paving: Potomac to Chambers	2019-2022	2,370,000	CIPP Fund Balance (\$6 M)
7	120 th Ave. widening	Widening & paving: Chambers to Buckley	2019-2020	1,000,000	CIPP Fund Balance (\$6 M)
	Comprehensive Plan	Replaces 2008 Comp Plan	2019	250,000	CIPP Fund Balance (\$6 M)
	Core City Infrastructure	Improvements in the historic part of city	2019	500,000	CIPP Fund Balance (\$6 M)
	Irondale Plan	"Quick Items"	2019	320,000	GF & CIPP Fund Balance (\$6 M)
	Kearney Street Drainage	Add storm sewer to prevent business flood	2019	120,900	CIPP Fund Balance (\$6 M)

^{*}Not funded due to limit on \$ coming out of General Fund for 5% program contingency for all CIPP projects



Options for Projects Not Funded

- 120th Ave. can be funded via road impact fees
- Funding for 112th Avenue, Comprehensive Plan, Core City Improvements, Irondale Quick Items, and Kearney Street Drainage is available, while the 2019 General Fund cannot afford the money for the 5% contingency
- Instead, Council could take 5% contingency from 2017 or 2019 excess revenue

Project	Description	Years	2020 Cost	Fund Sources
104 th Avenue Flashing Yellov	Install flashing yellow left-turn signals	2020	120,000	CIPP Fund Balance
112 th Ave. widening	Widening & paving: Chambers to Landmark	2020-2022	795,675	Solid Waste & Road Impact
2020 PRG Preservation	Various park shelter & play equip. updates	2020	307,000	AdCo Open Space & Lottery
88 th Avenue Widening	Widening 88 th Ave.: Hwy 2 to 176	2019-2021	6,485,260	Trans. Tax, Solid Waste & 2K
ADA & Concre Flatwork (PRG		2020	65,000	AdCo Open Space
Potomac Bridg Replacement	ge Replace structurally deficient bridge	2020-2021	193,000	NIGID
Core City Improvements	Drainage, pavement, sidewalk, signals	2020	750,000	CIPP Fund Balance

	Project	Description	Years	2020 Cost	Fund Sources
28	Dahlia Improvements	County rebuilding it from 74 th to 78 th	2020	30,000	General Fund
19	Derby Improvements	Monaco & 72 nd Place intersection repair	2020 pave. Manage.	300,000	General Fund
27	Derby Entryway Signage	Monument sign at 72 nd & Hwy 2	2020	52,000	CIPP Fund Balance
27	Derby Area Signage Imp.	Implement Derby wayfinding signage plan	2020	200,000	CIPP Fund Balance
	Eagle Pointe Projects	Re-keying bldg., remodel kitchen, & multi-purpose rooms: painting, re-face cabinets, & new countertops	2020	150,000	Lottery
	Fairfax Park	Rebuild drainage outlet	2020	750,000	CIPP Fund Bal.

Project	Description	Years	2020 Cost	Fund Sources
Concrete Flatwork	Correcting broken or heaved sidewalks	2020	165,000	General Fund
Golf Course Fencing	Install 6,000 feet of split rail fence to fill gaps	2020	120,000	AdCo Open Space
Kearney Street Drainage	Install storm sewer at E. 64 th Place for flooding	2020	190,000	General Fund
Pavement Management	Improvements called for in pave. man. plan	2020	2,500,000	GF, Rd & Bridge, & Hwy User Tax
Sidewalk Connectivity	Install to fill gaps & upgrade curb ramps	2020	96,000	General Fund &/or CDBG
Traffic Calming Program	Signage, stripping, beacons, etc.	2020	30,000	General Fund
Traffic Signal	Install new signal at location TBD	2020	480,000	CIPP Fund Balance

Project	Description	Years	2020 Cost	Fund Sources
Traffic Signal Maintenance	Evaluate & replace or upgrade equipment	2020	80,000	General Fund
Vasquez & US85 Improvements	Staff working w/ CDOT to identify projects	2020	1,000,000	CIPP Fund Balance





Funding Sources

Commerce

Source	Allowable Use	\$ Available Annually
General Fund	Any use	\$1,700,000
Road & Bridge Fund	Any transportation use	\$510,000
Highway User Tax	Any transportation use	\$1,730,000
Transportation Tax	Significant transportation projects	\$1,250,000
Solid Waste Tipping Fee	Mitigating impacts of landfill	\$790,000
Adams Co. Open Space	Parks, open space, & recreation projects	\$490,000
Conservation Trust (Lottery)	Parks, open space, & recreation projects	\$490,000
CIPP Fund Balance	Depends on original source of funds	varies
Subscriber Fee	Channel 8 equipment	\$35,000
27J Use Tax Fund	Projects benefiting community & school	

Funding Sources con't

Commerce

Source	Allowable Use	\$ Available Annually
NIGID	Road, water & sewer projects benefiting NIGID area	\$180,000
ECAGID	Projects benefiting ECAGID area	\$60,000
ERAGID	Projects benefiting ECAGID area	\$0 yet
Parks Impact Fee	Parks & trails projects	\$706,000
Road Impact Fee	North area arterial transportation projects	\$750,000
DFA Drainage Impact Fee	Regional drainage: direct flow area	\$75,000
Second Creek Drainage Fee	Regional drainage: Second Creek	\$90,000
Third Creek Drainage Fee	Regional drainage: Third Creek	\$2,000

Other Contributors

Sources	Uses
Adams County	Projects mutually beneficial to County & City
Businesses	Projects benefiting their business
CDBG	Projects benefiting low & moderate income areas
CDOT	Transportation projects with regional benefits
Developers	Projects benefiting their developments
DRCOG & ADCOG	Transportation projects with regional benefits
Federal Government	Projects meeting their grant criteria
Urban Drainage & Flood Control	Projects helping with drainage & flooding issues
Various other granting agencies	Depends on the grant criteria



Projects not Recommended due to Lack of Funding

Project	Description	Years?	2019 Cost	Sources
56 th Ave. reconstruction	Widening & curb, lights, gutters, paving, walks: Brighton to Vasquez	2019-2022	6,830,000	TBD
96 th Ave. widening	Widening & paving: I-76 to Hwy 2	2023-2025	7,550,000	TBD
96 th Ave. widening	East of Hwy 2	2021-2023	20,500,000	TBD
104 th Ave. widening	Widening & paving: Brighton Rd to US 85	2020-2022	7,450,000	TBD
All-Hazards Mobile Command Center	Add storm sewer to prevent business flood		700,000	TBD
Brighton Road reconstruction	Rebuild & pave: 104 th Ave. to 112 th Ave.	2019-2020	7,550,000	TBD
Bridge Replacement	Brighton Rd over Fulton Ditch	2019-2020	1,200,000	TBD



Projects not Recommended for Lack of Funding

Project	Description	Years?	2019 Cost	Sources
Civic Center Steps Replacement	Remove & replace deteriorated steps	2019	30,000	TBD
Derby: Monaco & 72 nd Pl Intersection	Repair (decided to include in pavement management	2019	300,000	TBD
I-76 On-Ramp at 74 th Avenue	Construction of north-bound on-ramp	2020-2023	12,500,000	TBD
Facility Master Plan	Development of plan for future City facilities	2019	100,000	TBD
MSC Carpet	Replacement of MSC's carpet	2019	60,000	TBD
Outdoor Warning Towers	Install towers to fill coverage gaps	2019	165,000	TBD
Parking Lot Maintenance Prog.	Annual maintenance work based on 5-yr maint. plan	2019	100,000	TBD
Public Safety Facility	Construct new police station including property/evidence	2019-2023	75,000,000	TBD

Projects not Recommended for Lack of Funding

Project	Description	Years?	2019 Cost	Sources
Railroad Crossing Replacement Prog.	Repair or replace pavement adjacent to RR crossings	2019-2023	250,000	TBD
Regional Drainage: Irondale	Acquire property & construct regional improvements	2019-2023	7,000,000	TBD
Regional Drainage: Maul Reservoir	Design & construct regional detention north of 96th	2021-2022	7,950,000	TBD
Regional Drainage: Second Creek	Complete regional detention at 88 th /Buckley & Chambers	2019-2020	5,264,000	TBD
Rosemary: 80 th to 88 th widening	Widen to 4-lane arterial w/curbs, gutters, walks, lighting	2020-2022	9,500,000	TBD
Traffic Calming	Fund for traffic calming effort	2019-2023	150,000	TBD
ULI Healthy Places	Design/construct plan recommendations	2021?	750,000	TBD

Commerce

Financially Challenging Projects

- 112th Avenue Widening
- 120th Avenue Widening
- Reconstruction of Brighton Road
- Reconstruction of 56th Avenue
- 96th Avenue Widening
- Rosemary Widening
- Regional Drainage Projects: Irondale, Maul,
 Second Creek (possible 3 ponds)
- Public Safety Facility

112th Avenue Widening

Project	Description	Years?	2019 Cost	Sources
112 th Ave. widening	Widening & paving: Potomac - Chambers	2019-2020	26,000,000	various

Project Portion	Description	Year	Component Cost	Sources
Re-establish Second Creek channel	Permitting & Grading	2019	3,000,000	NRDS
Relocate Burlington Ditch	Move ditch to parallel RR tracks	2019	1,000,000	2K Op. Fund Balance
			4,000,000	2K Project
			1,868,025	2 nd Creek Basin
			2,370,000	CIPP Fund Bal.
			1,000,000	Future Growth
			3,000,000	NIGID
			12,000,000	2K repayments & Others

112th Avenue Widening

Project	Description	Years?	2019 Cost	Sources
112 th Ave. widening	Widening & paving: Chambers - Landmark	2020-2022	9,500,000	various

Project Portion	Description	Year	Component Cost	Sources
			800,000	General Fund
			884,316	Road Impact Fee
			2,267,448	Solid Waste
			1,082,118	Transportation Tax
			4,466,118	Others



120th Avenue Widening

Project	Description	Years?	2019 Cost	Sources
120 th Ave. widening	Widening & paving: Chambers to Buckley	2019-2020	1,000,000	Road Impact Fee

- Villages at Buffalo Run East (VBRE) Metro District
 - \$3 million available
 - Due from City \$1.3 million of road impact fees
 - Due from City \$253,000 of road impact fees for Chambers widening
 - Owe to City \$305,500 for traffic signal on High Plains Parkway
- Propose City invest \$1 million from Road Impact Fee Fund and amend agreements so City keeps \$1.3 million of road impact fees from VBRE and \$253,000 due for Chambers
- VBRE is relieved of needing to contribute to signal in future
- Net Benefit to City: \$1,553,000 1,305,500 = \$247,500



Brighton Road

Commerce

Project	Description	Years?	2019 Cost	Sources
Brighton Road reconstruction: 104 th to 112th	New pavement with drainage, curbs, sidewalks	2020-2021	7,550,000	CIPP fund bal., Adams County; 2K fund balance

- The \$7,550,000 assumes a total reconstruction
- Milling and overlaying may be a lower cost option, if the base is solid enough to hold up
- Another option to explore is to only overlay
- The money is available if 112th Avenue is not built or, if built, costs less than estimated

Road Project Tradeoffs

Project	Description	Years?	2019 Cost	Sources
56 th Ave. reconstruction	Widening & curb, lights, gutters, paving, walks: Brighton to Vasquez	2019-2022	6,830,000	TBD
96 th Ave. widening	Widening & paving: I-76 to Hwy 2	2023-2025	7,550,000	TBD
96 th Ave. widening	East of Hwy 2	2021-2023	20,500,000	TBD
104 th Ave. widening	Widening & paving: Brighton Rd to US 85	2020-2022	7,450,000	TBD
Brighton Road reconstruction	Rebuild & pave: 104 th Ave. to 112 th Ave.	2019-2020	7,550,000	TBD
Rosemary: 80 th to 88 th widening	Widen to 4-lane arterial w/curbs, gutters, walks, lighting	2020-2022	9,500,000	TBD
I-76 On-Ramp at 74 th Avenue	Construction of north-bound on-ramp	2020-2023	12,500,000	TBD
88 th widening I-76 On-Ramp at	curbs, gutters, walks, lighting Construction of north-bound	2020-2023	, ,	TBD

Drainage Project Tradeoffs

Project	Description	Years?	2019 Cost	Sources
Regional Drainage: Irondale	Acquire property & construct regional improvements	2019-2023	7,000,000	TBD
Regional Drainage: Maul Reservoir	Design & construct regional detention north of 96th	2021-2022	7,950,000	TBD
Regional Drainage: Second Creek	Complete regional detention at 88 th /Buckley & Chambers	2019-2020	5,264,000	TBD
Regional Drainage: Second Creek	Complete regional detention at 112 th	2019-2020	Part of 112 th project	TBD

